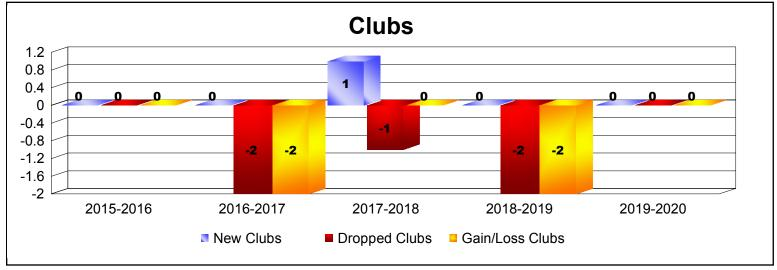
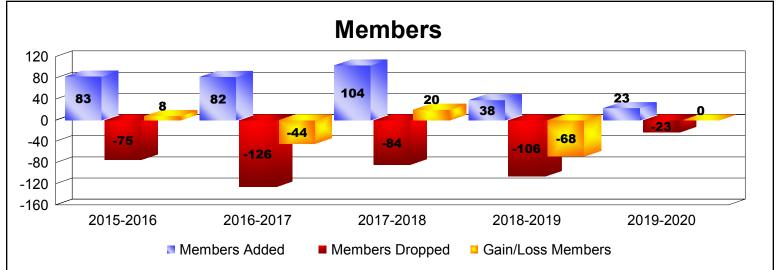
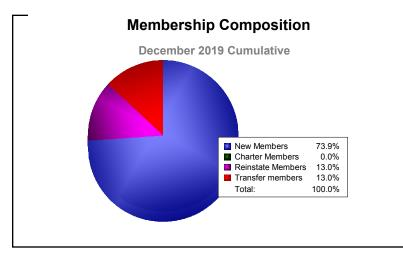
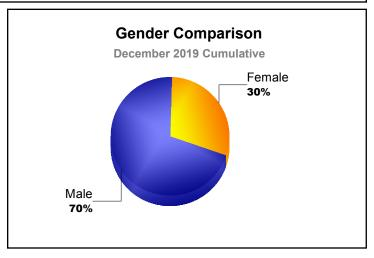
Year	New Clubs	Dropped Clubs	Gain/ Loss Clubs	New Members	Charter Members	Reinstate Members	Transfer Members	Total Member Added	Total Members Dropped	Gain/ Loss Members
2015-2016	0	0	0	76	1	4	2	83	-75	8
2016-2017	0	-2	-2	79	1	1	1	82	-126	-44
2017-2018	1	-1	0	68	28	1	7	104	-84	20
2018-2019	0	-2	-2	29	1	4	4	38	-106	-68
2019-2020	0	0	0	17	0	3	3	23	-23	0
Average	0	-1	-1	54	6	3	3	66	-83	-17







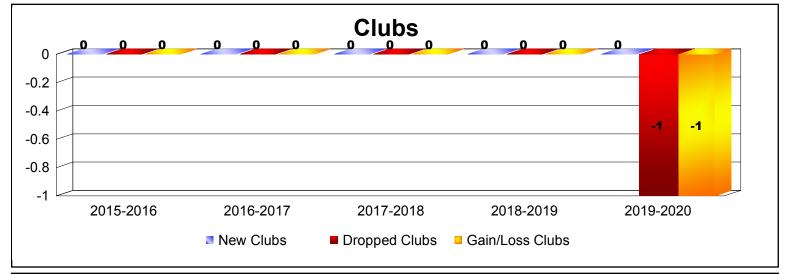


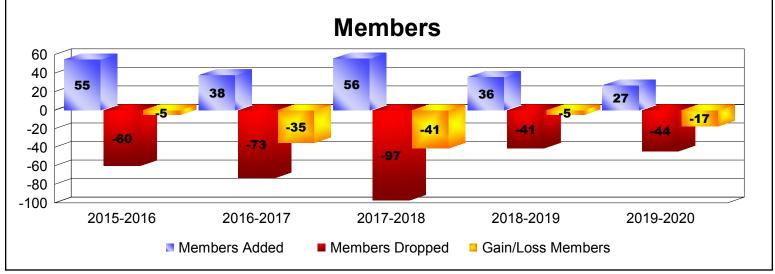
MBR0065 Page 1 of 3 1/6/2020 4:31:35AM

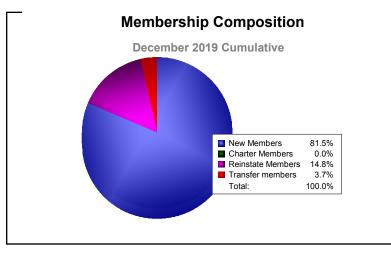
District 19 E IDAHO

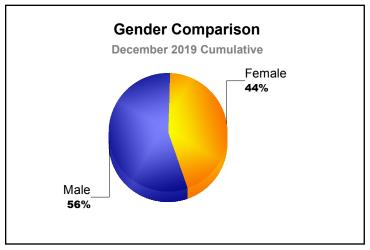
As of December 2019 Cumulative

Year	New Clubs	Dropped Clubs	Gain/ Loss Clubs	New Members	Charter Members	Reinstate Members	Transfer Members	Total Member Added	Total Members Dropped	Gain/ Loss Members
2015-2016	0	0	0	47	1	3	4	55	-60	-5
2016-2017	0	0	0	35	0	3	0	38	-73	-35
2017-2018	0	0	0	48	0	4	4	56	-97	-41
2018-2019	0	0	0	31	0	3	2	36	-41	-5
2019-2020	0	-1	-1	22	0	4	1	27	-44	-17
Average	0	0	0	37	0	3	2	42	-63	-21

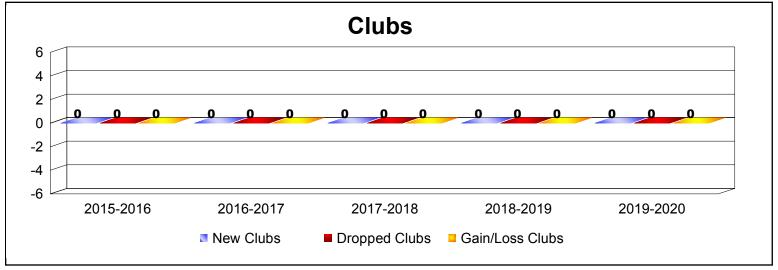


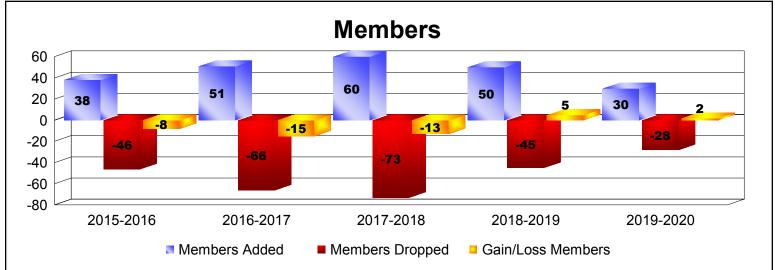


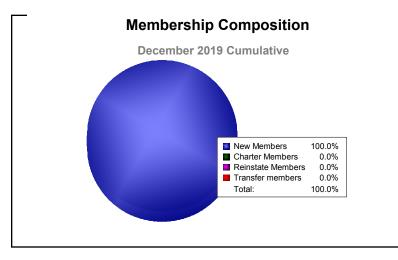


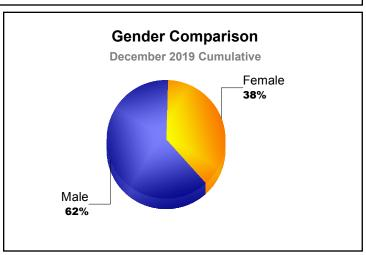


Year	New Clubs	Dropped Clubs	Gain/ Loss Clubs	New Members	Charter Members	Reinstate Members	Transfer Members	Total Member Added	Total Members Dropped	Gain/ Loss Members
2015-2016	0	0	0	35	0	2	1	38	-46	-8
2016-2017	0	0	0	45	0	3	3	51	-66	-15
2017-2018	0	0	0	53	0	5	2	60	-73	-13
2018-2019	0	0	0	47	0	2	1	50	-45	5
2019-2020	0	0	0	30	0	0	0	30	-28	2
Average	0	0	0	42	0	2	1	46	-52	-6









MBR0065 Page 3 of 3 1/6/2020 4:31:35AM